KEY DATA FROM SPAIN'S NATIONAL **HEALTH SYSTEM**

Population



Inhabitants
48 million

20% of them older than 65

83 years is the life expectancy of someone born now 79 of those years will be lived in good health



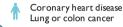


464,417

Causes



Cerebrovascular disease Breast or colon cancer



Nearly 8 out of 10 people believe they are in good health

rincipal chronic health problems

25% High cholesterol 21% High blood pressure (19% Mental health 15% Lower back pain 11% Osteoarthritis 9% Diabetes



Public system coverage

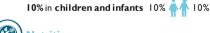
Full Portfolio of Services for all people who reside in Spain.

Lifestyles





16% in adults | 16% 🛉 🕴 17%





47% eat vegetables 52% 🛉 🐧 41%



36% do not do any physical activity 40% 32%



20% smoke **tobacco** daily 16% 23%



II% of adults have consumed cannabis 7% 14%

and **2** % **cocaine** 1 % 🦣 🧍 4%

in the past 12 months

The data collected in this infographic are the most recent available in each of the existing sources of information in the Health Information System, at

National Health System professionals

Medicine

172,000

44,000 professionals in primary healthcare professionals in hospital healthcare professionals in accident and emergency 93,000 4,000 services (phone nos. I 12/06 I) professionals training to be specialists 31,000

Nursing

221,000

42,000 professionals in primary healthcare professionals in hospital healthcare professionals in accident and emergency 172,000 4,000 services (phone nos. 112/061) professionals training to be specialists 3.000

370,000

other professionals in primary healthcare other professionals in hospital healthcare other professionals in accident and emergency services (phone nos. I 12/06 I) other professionals training to be specialists 37,000 18,000

Healthcare (4



Primary healthcare centres

3.000 healthcare centres doctor's offices

2,000 outpatient accident and emergency services

257 million medical consultations 156 million nursing consultations 122 million teleconsultations 14 million home visits 33 million emergencies



Accident and emergency (phone nos. I 12/06 I)

3,000 ambulances

9 million healthcare demands

ambulances mobilized for 1,000 healthcare demands



449

115.000 21,000

outpatient hospital places

reference centres, services and units hospitals with an authorized transplant programme

4 million hospital admissions

7.8 days overall average stay
6.7 days average stay in acute-care hospitals
€ 5,158 average cost of each hospital stay

87 million consultations

87 days average waiting time for first consultation surgical interventions (with or without hospitalization) 3,5 million

112 days average waiting time for non-urgent surgical interventions

5,863 23 million transplants

Research and innovation



Most renowned institutions in Spain's research structure

Instituto de Salud Carlos III (Carlos III Health Institute)

Intramural centres

Centers of excellence in human health

Centers linked to Carlos III Health Institute

Research institutes and networks

accredited research institutes

- results-oriented cooperative research networks in health (RICORS)
- network biomedical research centers (CIBER)
- research support platforms

Health expenditure





€ 94.7 billion/year

7.8% GDP € 2,001 7 out of 10 euros

per inhabitant dedicated to curative care rehabilitation, and long-term care



€ 37.3 billion/year

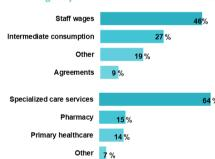
3.1% € 788 9 out of 10 euros

GDP per inhabitant are direct payments by households, mainly for curative care and rehabilitation (including dental care), medication (including co-payment), lenses and hearing aids.



10.9% € 2,789 per inhabitant

Distribution of public health expenditure managed by the Autonomous Communities



Citizens' opinion



Health system

6 Out of 10 people consider that the health system works well Fewer than 3 out of 10 believe that it

needs changes More than I out of IO believe that it should be

rebuilt

Assessment by the users of the National Health System Hospital care and stay Primary healthcare consultations

